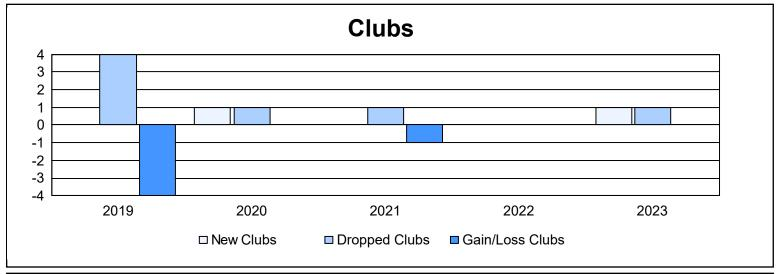
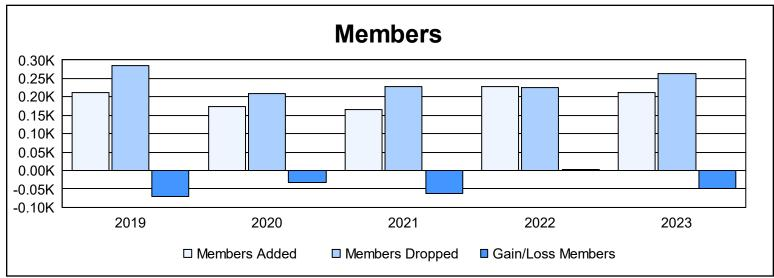
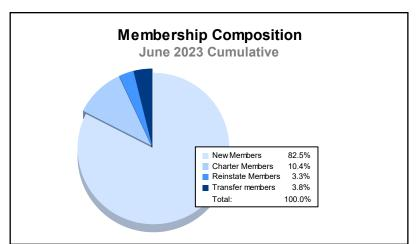
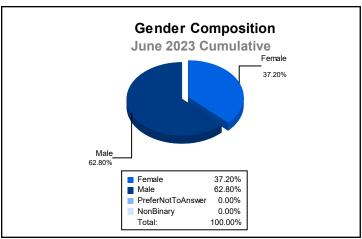
District 2 X3 As of June 2023 Cumulative

Year	New Clubs	Dropped Clubs	Gain/ Loss Clubs	New Members	Charter Members	Reinstate Members	Transfer Members	Total Member Added	Total Members Dropped	Gain/ Loss Members
2018-2019	0	4	-4	188	0	9	16	213	284	-71
2019-2020	1	1	0	140	20	5	10	175	208	-33
2020-2021	0	1	-1	156	2	4	3	165	228	-63
2021-2022	0	0	0	195	8	18	7	228	225	3
2022-2023	1	1	0	175	22	7	8	212	262	-50
Average	0	1	-1	171	10	9	9	199	241	-43









MBR0065 Page 2 of 2 5/10/2024 0:26:31PM